

EXAMPLES AND INSIGHTS ON TRAINING HUMAN FACTORS FOR AS13100

Human Factors Subject Matter Interest Group
7th Feb 2024



AESQ - Aerospace Engine Supplier Quality Strategy Group

This document slide does not contain ITAR or EAR technical data. The content of this presentation slide is proprietary and confidential information of the AESQ. It is not permitted to be distributed to any third party without the written consent of the AESQ.

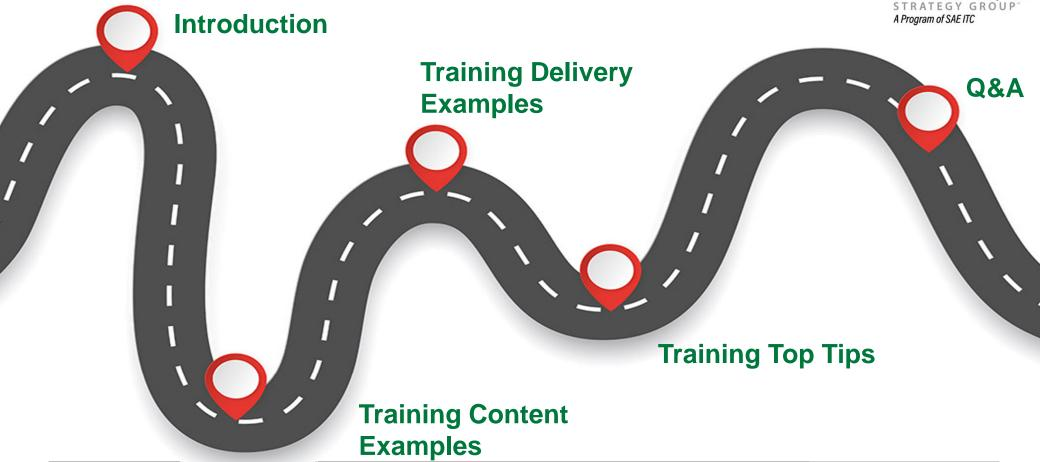
INTRODUCTION



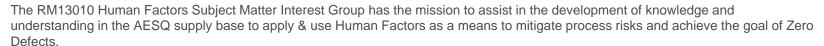
Chris Craig
Senior Operations Quality Manager
Rolls-Royce plc

Agenda





Human Factors Subject Matter Interest Group





Current Membership

Organization	Representative
Rolls-Royce	Chris Craig – Team Leader
GE Aerospace	Bethany Ryan – Deputy Team Leader
P&W	Nick Watling
Safran Aircraft Engines	Romain Brivois
Airbus	Ludovic Chevet
PCC	Dan Carroll
MTU	Beata Tarczon
Collins	Nicole Karlen
GKN Aerospace Engines	Håkan Björkälv
GKN Aerospace Engines	Taina Olsson
Consolidated Precision Products (CPP)	Amy Schermerhorn






















RM13010 – Valuable Resources Available





How to get involved

Visit - https://aesq.sae-itc.com/

Join the Linkedin Community of Practice to ask questions and discuss Human Factors

Deployment



Or info@aesq.sae-itc.org







How many civil aviation flights were there in 2023?

A - 20.1 million

B - 27.7 million

C - 34.4 million

D - 38.9 million

E - 36.4 million



What was the safest year in aviation history?

A - 2017

B - 2018

C - 2020

D - 2021

E - 2023



On average, how many errors per hour do humans make?

$$A - 1$$
 to 3

$$B-3$$
 to 5

$$C-5$$
 to 7

$$D-7$$
 to 9

TRAINING CONTENT EXAMPLE



Håkan Björkälv Integrated Logistics Support GKN Aerospace

confidential information of the AESQ. It is not permitted to be distributed to any third party without the written consent of the AESQ.

Setting up the course material



- Unique for every group
 - Discussions based on every participants experience.
 - Twist topics to reflect participants daily work
 - Promote an open and honest discussion.
 - Reflect on how it affects my daily decisions in work. Share in group.
- Lessons structure
 - Facts, research
 - What is the story behind the facts and research you use?
 - Exercises, experiences, films
 - Is the fact applicable to me and my work?
 - By testing and reflecting you see how you act in situations and decisions.
 - How will this affect ME in MY work
 - In discussions and own reflecting see how it can be applicable in my own work.
- → You are the facilitator that leads the group. Not an instructor or trainer

AMC and GM to Annex II (Part-145) Issue 2 — Amendment 5





1. General/Introduction to safety management and human factors

- 1.1. Need to address safety management and human factors
- 1.2. Statistics
- 1.3. Incidents

1a. Safety risk management

- 1a.1. Hazard identification
- 1a.2. Safety risk assessment
- 1a.3. Risk mitigation and management
- 1a.4. Effectiveness of safety risk management

2. Safety Culture/Organisational factors

- 2.1 Justness/trust
- 2.2 Commitment to safety
- 2.3 Adaptability
- 2.4 Awareness
- 2.5 Behaviour
- 2.6 Information



7. Communication

- 7.1. Shift/Task handover
- 7.2. Dissemination of information
- 7.3. Cultural differences

8. Teamwork

- 8.1. Responsibility
- 8.2. Management, supervision and leadership
- 8.3. Decision-making

9. Professionalism and integrity

- 9.1. Keeping up to date; currency
- 9.2. Avoiding error-provoking behaviour
- 9.3. Assertiveness

10. Organisation's HF safety programme

- 10.1. Safety policy and objectives, just culture principles
- 10.2.1. Reporting errors and hazards, internal safety reporting scheme
- 10.2. Disciplinary policy
- 10.3. Error investigation process
- 10.4. Action to address problems
- 10.5. Feedback and safety promotion

AESQ - Aerospace Engine Supplier Quality Strategy Group

error-capturing methods

inspection, etc.)

(independent inspection, re-

This document slide does not contain ITAR or EAR technical data. The content of this presentation slide is proprietary and confidential information of the AESQ. It is not permitted to be distributed to any third party without the written consent of the AESQ.

4.14. Physical work

4.15. Repetitive tasks/complacency

How to cover everything?



Share example material that covers the training structure and examples of material used to cover the learning objectives.

1. General/Introduction to safety management and human factors

- 1.1. Need to address safety management
- and human factors
- 1.2. Statistics
- 1.3. Incidents

1a. Safety risk management

- 1a.1. Hazard identification
- 1a.2. Safety risk assessment
- 1a.3. Risk mitigation and management
- 1a.4. Effectiveness of safety risk management

2. Safety Culture/Organisational factors

- 2.1 Justness/trust
- 2.2 Commitment to safety
- 2.3 Adaptability
- 2.4 Awareness
- 2.5 Behaviour 2.6 Information

3. Human Error

- 3.1 Error models and theories 3.2. Types of errors in maintenance
- tasks
- 3.3 Violations
- 3.4. Implications of errors
- 3.5. Avoiding and managing errors
- 3.6. Human reliability

4. Human performance & limitations

- 4.1. Vision
- 4.2. Hearing
- 4.3. Information-processing
- 4.4. Attention and perception
- 4.5. Situational awareness
- 4.6. Memory
- 4.7. Claustrophobia and physical access
- 4.8. Motivation
- 4.9. Fitness/Health
- 4.10. Stress
- 4.11. Workload management
- 4.12. Fatigue
- 4.13. Alcohol, medication, drugs
- 4.14. Physical work
- 4.15. Repetitive tasks/complacency

5. Environment

- 5.1. Peer pressure 5.2. Stressors
- 5.3. Time pressure and deadlines
- 5.4. Workload
- 5.5. Shift Work
- 5.6. Noise and fumes
- 5.7 Illumination
- 5.8. Climate and temperature
- 5.9. Motion and vibration
- 5.10. Complex systems 5.11. Other hazards in the workplace
- 5.12. Lack of manpower
- 5.13. Distractions and interruptions

6. Procedures, information, tools and practices

- 6.1. Visual Inspection
- 6.2. Work logging and recording
- 6.3. Procedure -
- practice/mismatch/norms 6.4. Technical documentation - access
- and quality 6.5. Critical maintenance tasks and
- error-capturing methods (independent inspection, reinspection, etc.)

7. Communication 7.1. Shift/Task handover

- 7.2 Dissemination of information
- 7.3. Cultural differences

8. Teamwork

- 8.1. Responsibility
- 8.2. Management, supervision and leadership
- 8.3. Decision-making

9. Professionalism and integrity

- 9.1. Keeping up to date; currency
- 9.2. Avoiding error-provoking behaviour
- 9.3. Assertiveness

10. Organisation's HF safety programme


- 10.1. Safety policy and objectives, just culture principles
- 10.2.1. Reporting errors and hazards, internal safety reporting scheme
- 10.2. Disciplinary policy
- 10.3. Error investigation process
- 10.4. Action to address problems
- 10.5 Feedback and safety promotion



Videoscopeing an engine, staying in focus



What affect my decision and performance



The chain from component to experts

- 1. Component in engine
- 2. Videoscope performance
- 3. The eye
- 4. The brain
- How do the brain build a picture?
- Brain teasers
- 5. Communication with technicians
- 6. Communication with experts

With all those parts that can differ, do we see the same thing?

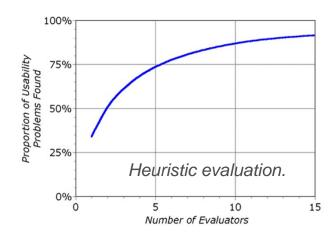
This lesson containes

- 4.1. Vision
- 4.3. Information-processing
- 4.4. Attention and perception
- 4.6. Memory
- 4.9. Fitness/Health
- 4.10. Stress
- 4.11. Workload management
- 4.12. Fatigue
- 4.15. Repetitive tasks/complacency
- 5.1. Peer pressure
- 5.2. Stressors
- **5.3. Time pressure and deadlines**
- 5.4. Workload
- 7.2. Dissemination of information
- 9.1. Keeping up to date; currency
- 9.2. Avoiding error-provoking behaviour

Engineering – reviewing others reports, documents, drawings

Can we find the errors on reports, drawings etc that colleges wrote?

How do You review?



What affect my effort in reviewing others reports?

- What shall I review?
- Do I know the other person?
- Do I like the other person?

How do I read a text?

• Memory, knowledge, stress

Fact: Heuristic evaluation

Discussion: how, what...

Letter to myself:

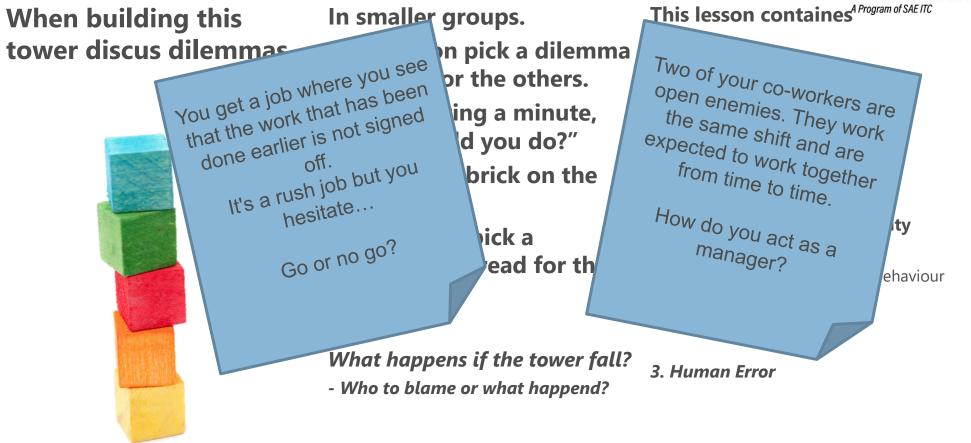
- What type of documentation
- What role do I have
- What shall I do better next time

This lesson containes^{A Program of SAE ITC}

- 2.4 Awareness
- 2.5 Behaviour
- 2.6 Information
- 3.6. Human reliability
- 4.3. Information-processing
- 4.4. Attention and perception
- 4.5. Situational awareness
- 4.6. Memory
- 4.11. Workload management
- 4.12. Fatigue
- 5.2. Stressors
- 5.3. Time pressure and deadlines
- **5.13. Distractions and interruptions**
- 7.2. Dissemination of information
- 7.3. Cultural differences

Management course – Dilemmas and Groupthink





Operators course – Instructions and Communication



In a box in the room there is a Duplo figure
The box is covered and have one window on each side



Group with 4 persons.

First person do a check in one window.

Next person do a check in one window

... ad so on...

The group shall build a copy of the boxed figure.

Only communicate in the building place

7. Communication

- 7.1. Shift/Task handover
- 7.2. Dissemination of information
- 7.3. Cultural differences

4. Human performance & limitations

- 4.1. Vision
- 4.3. Information-processing
- 4.4. Attention and perception
- 4.6. Memory
- 4.10. Stress

TRAINING DELIVERY



Dan CarrollCorporate Director Product and Process Integrity Precision Castparts Corp.



Bethany RyanHuman Factors Engineer
GE Aerospace

confidential information of the AESQ. It is not permitted to be distributed to any third party without the written consent of the AESQ.

Overview



- Purpose is to give examples for delivering Human Factors Training to the workforce
- Will focus on use of
 - Videos
 - Exercises
 - Group Discussion
 - Storytelling

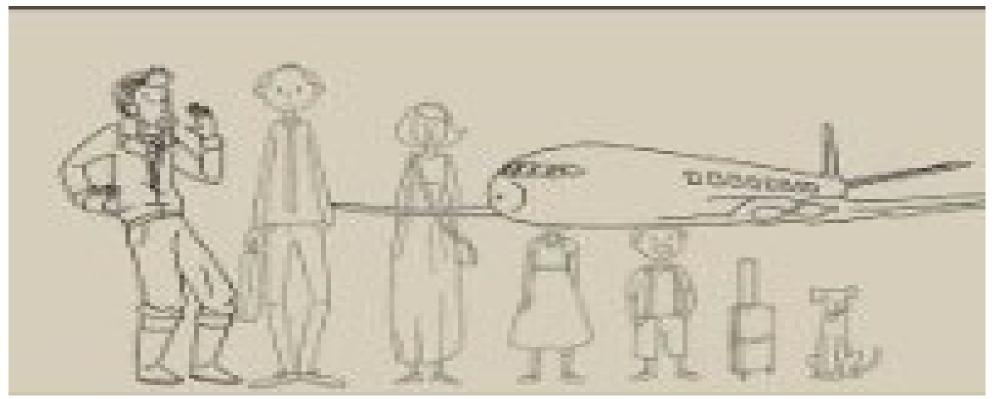
Video Examples



- 1. Crossed Wires Case Study https://www.youtube.com/watch?v=iVCYSGosa5Q
 - Small aircraft maintenance repair business and gives real world scenarios
- 2. The Right Connections https://www.youtube.com/watch?v=prHWy2MNN8s
 - A follow-up to Crossed Wires Case Study and what to do better
- 3. Qantas Flight 32 https://www.youtube.com/watch?v=nv9tqnHYtJQ
 - A380 Engine failure Real consequences
- 4. Shake & Shingle Distraction Video https://www.youtube.com/watch?v=RhqUiqXY0eo
 - Outside environment and distractions
- 5. Introduction to Human Factors Engineering https://www.youtube.com/watch?v=m4f81ZS19v8
 - How to Engineer out Human Factors in operations
- 6. Human Factors History Video https://www.youtube.com/watch?v=H36MhK5ADUk
 - Basic history intro

Human Factors History Video





Exercises



- Human Factors Bingo
- Product Safety and Just Culture Quiz
- Share Dilemma Scenarios
 - What would you do next?
- Run group exercise on categorizing behaviors
 - Use speeding as an example to kick off
- Share real world examples
 - First person is best

Group Discussion



- How can our individual roles effect Product Safety?
- Cultural forces (positive and negative)
- What are Product Safety threats to the organization?
- How have leaders influenced fair and just culture
- At the end of the session agree upon what team actions can be taken away
- Share stories in smaller groups promotes/fosters more involvement
 - Make it personal

Real Life Human Factors Personal Stories



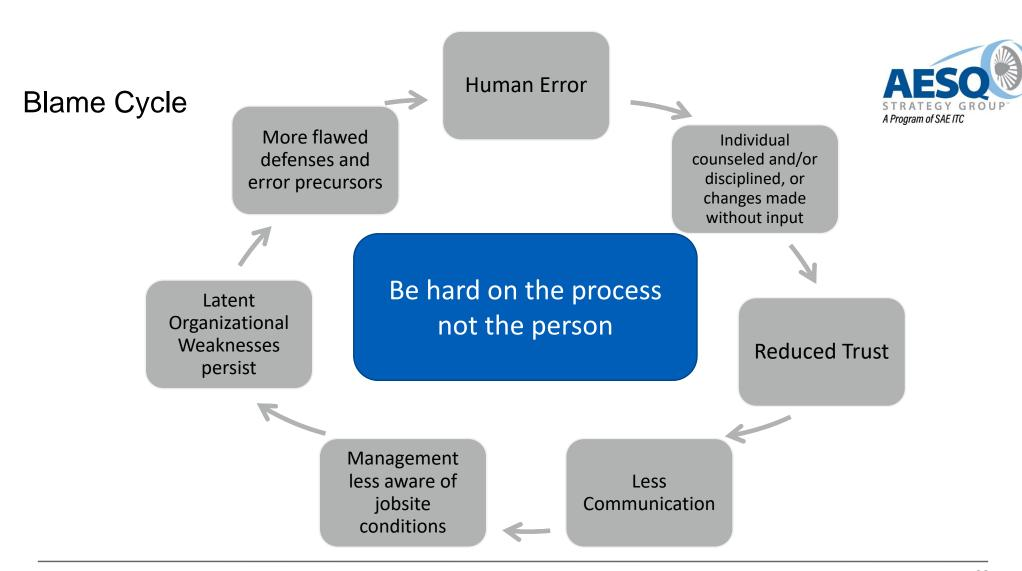














Significant difference in solution sets...

Traditional	Human Factors Lens
 Discipline 	 Color Coded Drums
 Re-training 	 Understanding and simplification of process
Stand down	

...and in **problem definition**.



The worker is not the problem to be solved...

...the worker is the problem solver.

(Dekker)

TRAINING PROGRAMME TOP TIPS



Nicole Karlen
Principal Engineer
Collins Aerospace

Tips for Training Programme Creation



You Identified a Need for Training



Great! Now What?

- ✓ Set clear scope & objectives ~ All employees awareness of AS13100
- ✓ Identify existing gaps ~ RM13010 Section 7.2
- ✓ Develop effective training materials ~ Pull from Standard, People, Tribal Knowledge
- ✓ Keep it clear & simple ~ Target language for audience
- ✓ Use engaging examples ~ Big bang and local
- ✓ Reiterate important key takeaways ~ Bring focus on human beings being human
- ✓ Pilot the programme ~ Dry run, smooth the rough edges

Tips for Training Programme Creation



It's Training Day



But things never go according to plan

Be prepared to adjust

- ✓ Be prepared to use various methods to encourage conversation ~ Flip charts, white boards, & PowerPoint
- ✓ Be personable ~ Use recent happenings as examples
- ✓ Use humor, as appropriate ~ Think about audience & culture
- ✓ Monitor comprehension & understanding ~ Consider poll questions, intraining quiz, breakout sessions
- ✓ Allow for scope adaption with examples & stories ~ Pre-planned audience involvement
- ✓ Engage and motivate participants ~ Find the driving factors of the participating group
- ✓ Tailor the material to organization needs ~ Business, size, etc.
- ✓ Allow for open discussion, but avoid it becoming negative ~ Highlight different voices, multiple facilitators or observer/facilitator

Tips for Training Programme Creation



Phew - It's Over



But the Work's Not Done

What to do AFTER the Training

- ✓ Ask for feedback ~ Both training session and the organization
- ✓ Evaluate & monitor programme ~ Regular cadence to review scope and materials
- ✓ Determine how you measure programme success ~ KPIs, statement of work, etc.
- ✓ Adapt training ~ Agile, need-based
- ✓ Share lessons learned ~ Amongst trainers, sites, etc.

Wrap Up

AESQ STRATEGY GROUP A Program of SAE ITC

Survey the community



Questions?



